Economics and Strategy



August 14, 2023

Tracking the transition from CDOR to CORRA

By Taylor Schleich

This document is intended to provide a high-level summary of the interest rate benchmark transition ongoing across global financial markets, with a particular focus on the Canadian transition away from CDOR to CORRA. This document is organized as follows: The first section provides global context for the transition efforts. The second section focuses on Canada's experience. The third section examines the adoption of CORRA-based products in Canada's financial markets. Finally, the appendix provides a (non-exhaustive) list of resources with more details on key aspects of the transition.

The global context

Interest rate benchmarks have been under scrutiny for more than a decade. Issues initially came into focus in the aftermath of the Global Financial Crisis when it was uncovered that LIBOR-the world's preeminent benchmark interest rate-had been manipulated by panel institutions. It was alleged that banks submitted artificially low borrowing costs to: (a) project financial strength and soundness while the financial crisis created tremendous uncertainty and/or (b) to realize gains on LIBOR-linked derivative products sometimes via coordinated manipulation with other institutions.

In 2012, the UK Financial Services Authority's (FSA) <u>Wheatley Review of</u> <u>LIBOR</u>, triggered by the LIBOR-manipulation scandal, was published. Alternatives to LIBOR were discussed but the final recommendation was for LIBOR to be retained as a benchmark interest rate but with a comprehensive reform. Recommended changes included a transfer of administration from the British Bankers' Association to an independent party, stricter submission standards, using a more transactions-based approach, ceasing publication of some currencies and maturities where underlying trade data were deemed insufficient and the continued consideration into the long-term future and appropriateness of LIBOR as a benchmark rate.

In addition to the mistrust the scandal generated, unsecured interbank lending—the initial use case for LIBOR—was in decline, partially in response to regulation imposed in the aftermath of the Global Financial Crisis. Liquidity in longer maturity settings worsened as banks generally moved towards shorter-term funding sources. The result was fewer panel banks submitting rates to the LIBOR administrator and those that did increasingly relied on "expert judgement". By mid-2013 and owing to these factors, five of the ten currencies that had once been reported were discontinued (NZD, DKK, CAD, SEK, AUD) and several maturities were dropped. The number of currency-maturity pairs declined from 150 to 35.

In July 2013, the International Organization of Securities Commissions (IOSCO) <u>Principles for Financial Benchmarks</u> final report was released, garnering approval from the G-20 and Financial Stability Board (FSB). This called for a benchmark with strong governance arrangements devoid of conflicts of interest, a transparent and transactions-based design, an unambiguous methodology and an accountability framework that allows for a straightforward auditing procedure.

In 2014, the FSB presented <u>Reforming Major Interest Rate</u> <u>Benchmarks</u>, describing the findings of the OSSG's research on the three largest IBOR's (LIBOR, EURIBOR and TIBOR). The FSB's report endorsed the adoption of the IOSCO Principles for Financial Benchmarks and found that, while progress had been made by IBOR administrators in improving each of the benchmark rate's quality, there was more to be done to ensure the principles would be adequately implemented. The report ultimately recommended a multiple-rate approach, whereby existing IBOR's would be strengthened to meet IOSCO Principles and an additional, risk-free rate would be developed that would be better-suited for many derivative transactions (in the case of USD LIBOR, that risk-free rate turned out to be the Secured Overnight Financing Rate, or SOFR).

For the following three years, the focus shifted from a broader, global analysis to individual jurisdictions. Benchmark administrators focused on reforming existing IBORs, generally to make them more transaction based. Meanwhile, central banks initiated working groups to establish alternative reference rates compliant with the IOSCO Principles. Industry groups focused on developing more robust fallback language for derivative and cash products in case of discontinued rate publication. During these years, the conventional wisdom was that most nations would operate under a multiple-rate system consisting of both an IBOR-style rate and a new or already-existing (but refined) risk-free rate.

This was upended in July 2017, when Andrew Bailey of the UK's Financial Conduct Authority (FCA) announced that it would not compel panel banks to provide LIBOR quotes beyond the end of 2021. While the Intercontinental Exchange (ICE) said it intended to continue publishing LIBOR (assuming banks continue to provide submissions on an entirely voluntary basis), the now-BoE Governor's speech generated a greater sense of urgency among policymakers, industry groups and financial market participants to ensure a replacement rate would be ready by 2022. By all accounts, this would prove to be the death blow for IBOR-style interest rates.

The Canadian experience

Canada's dominant benchmark interest rate was the Canadian Dollar Offered Rate (CDOR). While there are obvious similarities between LIBOR and CDOR, there are some fundamental differences. CDOR is a committed *lending rate*, while LIBOR is a *borrowing rate*. CDOR is the rate at which banks are willing to extend credit to corporate clients utilizing a Bankers' Acceptance facility. LIBOR is intended to reflect the rate at which a contributor believes it can borrow from other financial institutions. Still, there are/were some considerable issues with CDOR.

Like LIBOR, CDOR is largely reliant on "expert judgement" and thus, not market-determined or based on a large volume of observable transactions. Its survey-based nature—there are just six submitting institutions—mean it is exposed to manipulation risk and not consistent with global best practices. Proportionality is also a concern. In other words, the \$70-\$100 billion in BAs sold to investors each year became the basis for over \$20 trillion in financial products directly referencing CDOR. Moreover, while 90% of CDOR exposure had been based on the 3-month term, 90% of BA trading volumes were in the 1-month sector. Additionally, the BA lending model is no longer seen as an ideal way for banks to lend to corporate clients in the Basel III regulatory environment. The Liquidity Coverage Ratio and the Net Stable Funding Ratio made BA issuance more balance sheet intensive, effectively penalizing banks for issuing these products.

Economics and Strategy

NATIONAL BANK OF CANADA FINANCIAL MARKETS

Canada's transition efforts really began in 2018 when the Bank of Canada and the Canadian Fixed Income Forum (CFIF) established the <u>Canadian Alternative Reference Rate Working Group (CARR)</u> to "identify and seek to develop a new term risk-free Canadian dollar interest rate benchmark". Not long after CARR's establishment, an enhanced version of the already existing Canadian Overnight Repo Rate Average (CORRA) was proposed as the Canadian overnight risk-free benchmark rate. At the time, it was expected that CDOR would continue to operate alongside CORRA.

What is (enhanced) CORRA?

<u>CORRA is Canada's overnight risk-free rate</u> that represents the cost of overnight lending via general collateral repo transactions secured by Government of Canada treasury bills and bonds. The transactions on which CORRA is set are for an overnight term and same-day settlement. CORRA tends to track very closely to, but necessarily exactly match, the Bank of Canada's overnight target.

Under the "old" CORRA, the rate was calculated as the volumeweighted average of overnight repo transactions collateralized by general Government of Canada securities, as reported by designated inter-dealer brokers. This methodology was based on a small number of repo transactions conducted through a limited set of counterparties which often resulted in an insufficient transactions volume to be compliant with the IOSCO Principles.

Fulfilling CARR's mandate, a number of recommendations were made to enhance CORRA to make it more robust and reliable. Firstly, it recommended expanding the counterparty types to include any GoC repo transaction between unaffiliated parties. To prevent 'special' securities from unduly influencing the rate, CARR recommended using a volume-weighted trimmed median whereby the lowest 25th percentile of trades (by repo rate), would be removed from the calculation. Ultimately, these enhancements were approved by the Canadian Fixed-Income Forum and were implemented starting in June 2020.

Proposed enhancements to CORRA were unanimously approved by CFIF and the Bank of Canada announced it would become the administrator of CORRA, taking over from Refinitiv. Helping to develop the CORRA environment, the Montreal Exchange launched threemonth CORRA futures in June 2020 (one-month futures would eventually follow as well). A CORRA compounded index also began to be published in 2021. Throughout this time, CARR facilitated the transition to CORRA by publishing recommended conventions for FRNs, loans, swaps and other financial market instruments as well as developing contingencies (i.e., fallback language) in the event that CDOR became discontinued.

Meanwhile, the future of CDOR increasingly came into question as CARR's mandate was also expanded to include an "in-depth analysis of CDOR". Shortly after, in May 2021, Refinitiv announced it would no longer be publishing 6- and 12-month CDOR settings. Ultimately, CARR's in-depth analysis determined that it was not possible to reform CDOR into a sustainable benchmark over the longer run. This led to the recommendation that CDOR's publication be ceased after June 30, 2024, as part of a <u>two-stage transition plan</u>. In May 2022, after consultation with key stakeholders, Refinitiv Benchmark Services, CDOR's administrator, <u>announced the cessation</u> of the publication of CDOR at the end of June 2024.

By the end of the first stage of the transition (June 30th, 2023), it was expected that market participants transitioned all new derivatives (bilateral, cleared and exchange traded) and securities transactions to CORRA benchmarks, with limited exceptions. During the second stage (which we're now in), market participants are allowed to continue transacting in new CDOR based loans (with robust fallback language) and can hedge CDOR based loans with CDOR based derivatives. However, after stage two ends on June 28, 2024, no CDOR rates will be published and any residual exposure to CDOR will revert to agreed-upon CDOR fallbacks.

Meanwhile, once it became clear that CDOR would soon cease to exist, market participants expressed strong interest in having a forward-looking term rate to provide a more 'like-for-like' CDOR substitute. While possible to construct a term rate using CORRA (compounding-in-arrears), this method does not provide 100% cash flow certainty and would require more significant infrastructural changes to implement. As a result, in January 2023, <u>CARR announced</u> it would be developing a 1- and 3-month Term CORRA benchmark. That is set to be launched on September 5, 2023, and will be limited to loans and trade finance, and associated derivatives.

Chart: A longer-term perspective on CDOR/CORRA basis 3-month CDOR vs. CORRA since 2015



Source: NBF, Bloomberg

 Table: Official spread adjustments after index cessation event

 Official spread adjustments between adjusted reference rate and CDOR

Term	Spread adjustment (bps)
1-month	29.547
2-month	30.190
3-month	32.138
6-month	49.375
1-year	54.820

Source: NBF, Bloomberg | Note: The spread adjustment accounts for the economic difference between the replacement rate and CDOR in the fallback methodology.

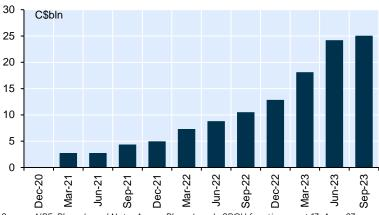
CORRA adoption

Issuance in cash bonds referencing CORRA has quickly risen over recent years. Starting with a \$500 million CORRA FRN issued in February 2021, there's been over \$25 billion in CORRA-referenced issuance with over \$20 billion outstanding as of August 2023. Issuers of CORRA-referenced bonds predominantly include private sector financial institutions and the Canada Mortgage and Housing Corporation (CMHC). In May 2022, Canada's housing agency officially

Economics and Strategy

adopted CORRA as the reference rate for its regular quarterly floating rate note offerings-an important milestone in the transition.

Chart: Bond issuance referencing CORRA is picking up steam Cumulative CORRA-linked bond issuance by quarter

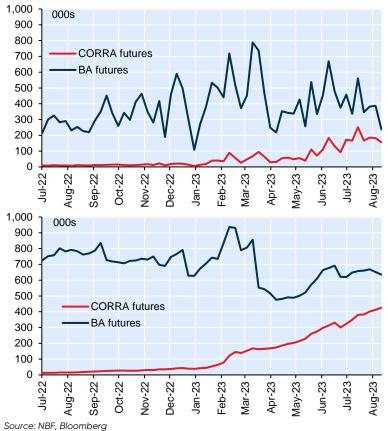


Source: NBF, Bloomberg | Note: As per Bloomberg's SRCH function as at 13-Aug-23

Interest rate futures have also seen increased usage, particularly over the course of 2023. Weekly trading volumes in CORRA futures have steadily climbed throughout the year and while Bankers' Acceptance futures volumes are still greater, the gap has been narrowing quickly. This momentum can also be seen in the open interest in these interest rate futures. Early in 2023, open interest in CORRA futures was negligible. By early August, it had risen tenfold, and now represents more than half of the open interest in BA futures.

Charts: CORRA interest rate futures activity is picking up

Weekly trading volume (top) and weekly open interest (bottom) in BAX (CDOR) and 1- and 3-month CORRA futures



In the derivatives space, the transition to CORRA linked interest swaps has been even more impressive. A year ago, new LCH-cleared CAD interest rate swap volume in CORRA was only 10% of CDORbased swaps. Today, more than 80% of total volume is based on CORRA, per CARR's weekly derivatives monitor:

NATIONAL BANK OF CANADA

FINANCIAL MARKETS

Exhibit: CARR's weekly derivatives transition update

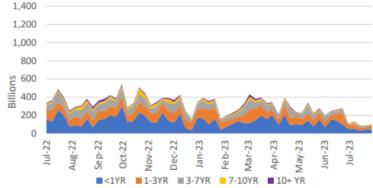
CAD new LCH-cleared maturity-weighted notional volume (DV01) (%)			
CORRA IR swap DV01 as % of total CAD IR swap	This week	85.6%	
DV01:	Last week	87.3%	

Exhibit 1-1 CAD new LCH-cleared maturity-weighted notional volume (DV01) (%)



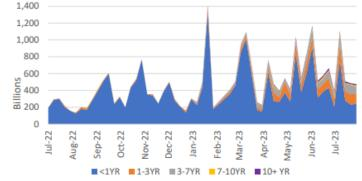
Source: LSEG and CARR





Source: LSEG and CARR

Exhibit 1-4 LCH-cleared CORRA notional weekly volume (CAD, by maturity)





Note: The above charts are pulled from CARR's weekly derivatives transition update.



Main resources:

- Canadian Alternative Reference Rate Working Group: Key documents (CARR): <u>https://www.bankofcanada.ca/markets/canadian-alternative-reference-rate-working-group/canadian-alternative-reference-rate-working-group/canadian-alternative-reference-rate-working-group/canadian-alternative-reference-rate-working-group/canadian-alternative-reference-rate-working-group/canadian-alternative-reference-rate-working-group/canadian-alternative-reference-rate-working-group/canadian-alternative-reference-rate-working-group/canadian-alternative-reference-rate-working-group/canadian-alternative-reference-rate-working-group/canadian-alternative-reference-rate-working-group/canadian-alternative-reference-rate-working-group/canadian-alternative-reference-rate-working-group/canadian-alternative-reference-rate-working-group/canadian-alternative-reference-rate-working-group/canadian-alternative-reference-rate-working-group/canadian-alternative-reference-rate-working-group/canadian-alternative-reference-rate-working-group/canadian-alternative-reference-rate-working-group/canadian-alternative-reference-rate-working-group/canadian-alternative-reference-rate-working-group/canadian-alternative-reference-rate-working-group/canadian-alternative-reference-rate-working-group/canadian-alternative-reference-rate-working-group/canadian-alternative-reference-rate-working-group/canadian-alternative-reference-rate-working-group/canadian-alternative-reference-rate-working-group/canadian-alternative-reference-rate-working-group/canadian-alternative-reference-rate-working-group/canadian-alternative-reference-rate-working-group/canadian-alternative-reference-rate-working-group/canadian-alternative-reference-rate-working-group/canadian-alternative-reference-rate-working-group/canadian-alternative-reference-rate-working-group/canadian-alternative-reference-rate-working-group/canadian-alternative-reference-rate-working-group/canadian-alternative-reference-rate-working-group/canadian-alternative-reference-rate-working-group-rate-group-group-canadian-alterna</u>
- CDOR Transition Frequently Asked Questions (CARR): <u>https://www.bankofcanada.ca/wp-content/uploads/2023/08/cdor-transition-faqs.pdf</u>

Additional CORRA-CDOR transition resources:

Organization	Document	Hyperlink
CARR	CARR's overview of the transition from CDOR to CORRA	Link
CARR	CARR Terms of Reference	Link
CARR	CARR Milestones – One-page transition timeline	Link
CARR	CARR's Review of CDOR: Analysis and Recommendations	Link
ТМХ	CDOR Transition Webcast Series	Link
CARR	Enhancements to CORRA's Methodology	Link
Bloomberg	IBOR Fallbacks: Spread Fixing Event for CAD CDOR	Link
CARR	Weekly Derivatives Transition Update	Link

Conventions and fallback language:

Organization	Document	Hyperlink
CARR	CORRA FRN Conventions	Link
CARR	CORRA Loan Conventions	Link
CARR	CDOR FRN Fallback Language	Link
CARR	CORRA FRN Fallback Language	Link
ISDA	ISDA's Fallbacks Supplement	Link
CARR	Methodology for CORRA Compounded-In-Arrears	Link
ТМХ	Methodology for Term CORRA	<u>Link</u>

The global benchmark reform perspective:

Organization	Document	Hyperlink
IOSCO	IOSCO Principles	<u>Link</u>
FSB	Reforming Major Interest Rate Benchmarks	Link
ISDA	Benchmark Reform and Transition from LIBOR Informational Page	<u>Link</u>
ARRC	A User's Guide to SOFR	<u>Link</u>
ISDA	IBOR Fallback Protocol	<u>Link</u>
CARR	Risk-Free Rates in Other Jurisdictions	Link

Economics and Strategy

Economics and Strategy

Montreal Office 514-879-2529

Stéfane Marion

Chief Economist and Strategist stefane.marion@nbc.ca

Kvle Dahms Economist kyle.dahms@nbc.ca

Alexandra Ducharme

Fconomist alexandra.ducharme@nbc.ca

Matthieu Arseneau

Deputy Chief Economist matthieu.arseneau@nbc.ca

Daren King, CFA Economist

daren.king@nbc.ca

Angelo Katsoras

Geopolitical Analyst angelo.katsoras@nbc.ca

Jocelyn Paquet

Economist

jocelyn.paquet@nbc.ca

Toronto Office 416-869-8598

Warren Lovely

Chief Rates and Public Sector Strategist warren.lovely@nbc.ca

NATIONAL BANK **OF CANADA**

FINANCIAL MARKETS

Taylor Schleich

Rates Strategist taylor.Schleich@nbc.ca

General

This Report was prepared by National Bank Financial, Inc. (NBF), (a Canadian investment dealer, member of IIROC), an indirect wholly owned subsidiary of National Bank of Canada. National Bank of Canada is a public company listed on the Toronto Stock Exchange.

The particulars contained herein were obtained from sources which we believe to be reliable but are not guaranteed by us and may be incomplete and may be subject to change without notice. The information is current as of the date of this document. Neither the author nor NBF assumes any obligation to update the information or advise on further developments relating to the topics or securities discussed. The opinions expressed are based upon the author(s) analysis and interpretation of these particulars and are not to be construed as a solicitation or offer to buy or sell the securities mentioned herein, and nothing in this Report constitutes a representation that any investment strategy or recommendation contained herein is suitable or appropriate to a recipient's individual circumstances. In all cases, investors should conduct their own investigation and analysis of such information before taking or omitting to take any action in relation to securities or markets that are analyzed in this Report. The Report alone is not intended to form the basis for an investment decision, or to replace any due diligence or analytical work required by you in making an investment decision.

This Report is for distribution only under such circumstances as may be permitted by applicable law. This Report is not directed at you if NBF or any affiliate distributing this Report is prohibited or restricted by any legislation or regulation in any jurisdiction from making it available to you. You should satisfy yourself before reading it that NBF is permitted to provide this Report to you under relevant legislation and regulations.

National Bank of Canada Financial Markets is a trade name used by National Bank Financial and National Bank of Canada Financial Inc.

Canadian Residents

NBF or its affiliates may engage in any trading strategies described herein for their own account or on a discretionary basis on behalf of certain clients and as market conditions change, may amend or change investment strategy including full and complete divestment. The trading interests of NBF and its affiliates may also be contrary to any opinions expressed in this Report.

NBF or its affiliates often act as financial advisor, agent or underwriter for certain issuers mentioned herein and may receive remuneration for its services. As well NBF and its affiliates and/or their officers, directors, representatives, associates, may have a position in the securities mentioned herein and may make purchases and/or sales of these securities from time to time in the open market or otherwise. NBF and its affiliates may make a market in securities mentioned in this Report. This Report may not be independent of the proprietary interests of NBF and its affiliates.

This Report is not considered a research product under Canadian law and regulation, and consequently is not governed by Canadian rules applicable to the publication and distribution of research Reports, including relevant restrictions or disclosures required to be included in research Reports.

Economics and Strategy



UK Residents

This Report is a marketing document. This Report has not been prepared in accordance with EU legal requirements designed to promote the independence of investment research and it is not subject to any prohibition on dealing ahead of the dissemination of investment research. In respect of the distribution of this Report to UK residents, NBF has approved the contents (including, where necessary, for the purposes of Section 21(1) of the Financial Services and Markets Act 2000). This Report is for information purposes only and does not constitute a personal recommendation, or investment, legal or tax advice. NBF and/or its parent and/or any companies within or affiliates of the National Bank of Canada group and/or any of their directors, officers and employees may have or may have had interests or long or short positions in, and may at any time make purchases and/or sales as principal or agent, or may act or may have acted as market maker in the relevant investments, and the income derived from them, can go down as well as up and you may not get back the amount invested. Past performance is not a guide to future performance. If an investment is denominated in a foreign currency, rates of exchange may have an adverse effect on the value of the investment. Investments which are illiquid may be difficult to sell or realise; it may also be difficult to obtain reliable information about their value or the extent of the risks to which they are exposed. Certain transactions, including those involving futures, swaps, and other derivatives, give rise to substantial risk and are not suitable for all investors. The investments contained in this Report are not available to retail cuistomers and this Report is not for distribution to retail clients (within the meaning of the rules of the Financial Conduct Authority). Persons who are retail clients should not act or rely upon the information in this Report. This Report are not available to retail clients should not act or rely upon the information in this Report. This Report doe

This information is only for distribution to Eligible Counterparties and Professional Clients in the United Kingdom within the meaning of the rules of the Financial Conduct Authority. NBF is authorised and regulated by the Financial Conduct Authority and has its registered office at 70 St. Mary Axe, London, EC3A 8BE.

NBF is not authorised by the Prudential Regulation Authority and the Financial Conduct Authority to accept deposits in the United Kingdom.

US Residents

With respect to the distribution of this report in the United States of America, National Bank of Canada Financial Inc. ("NBCFI") which is regulated by the Financial Industry Regulatory Authority (FINRA) and a member of the Securities Investor Protection Corporation (SIPC), an affiliate of NBF, accepts responsibility for its contents, subject to any terms set out above. To make further inquiry related to this report, or to effect any transaction, United States residents should contact their NBCFI registered representative.

This report is not a research report and is intended for Major US Institutional Investors only.

This report is not subject to US independence and disclosure standards applicable to research reports.

HK Residents

With respect to the distribution of this report in Hong Kong by NBC Financial Markets Asia Limited ("NBCFMA") which is licensed by the Securities and Futures Commission ("SFC") to conduct Type 1 (dealing in securities) and Type 3 (leveraged foreign exchange trading) regulated activities, the contents of this report are solely for informational purposes. It has not been approved by, reviewed by, verified by or filed with any regulator in Hong Kong. Nothing herein is a recommendation, advice, offer or solicitation to buy or sell a product or service, nor an official confirmation of any transaction. None of the products issuers, NBCFMA or its affiliates or other persons or entities named herein are obliged to notify you of changes to any information and none of the foregoing assume any loss suffered by you in reliance of such information.

The content of this report may contain information about investment products which are not authorized by SFC for offering to the public in Hong Kong and such information will only be available to, those persons who are Professional Investors (as defined in the Securities and Futures Ordinance of Hong Kong ("SFO")). If you are in any doubt as to your status you should consult a financial adviser or contact us. This material is not meant to be marketing materials and is not intended for public distribution. Please note that neither this material nor the product referred to is authorized for sale by SFC. Please refer to product prospectus for full details.

There may be conflicts of interest relating to NBCFMA or its affiliates' businesses. These activities and interests include potential multiple advisory, transactional and financial and other interests in securities and instruments that may be purchased or sold by NBCFMA or its affiliates, or in other investment vehicles which are managed by NBCFMA or its affiliates that may purchase or sell such securities and instruments.

No other entity within the National Bank of Canada group, including National Bank of Canada and National Bank Financial Inc, is licensed or registered with the SFC. Accordingly, such entities and their employees are not permitted and do not intend to: (i) carry on a business in any regulated activity in Hong Kong; (ii) hold themselves out as carrying on a business in any regulated activity in Hong Kong; or (iii) actively market their services to the Hong Kong public.

Copyright

This Report may not be reproduced in whole or in part, or further distributed or published or referred to in any manner whatsoever, nor may the information, opinions or conclusions contained in it be referred to without in each case the prior express written consent of NBF.